# **Tree of Truth**

Visualisation of Estonia's SDGs and other key indicators



### Our mission...

## and challenge

The purpose of official statistics is to reflect the situation of and changes in the society and to provide the society with information relevant to the demographic, social, economic and environmental development, including for preparing development plans and forecasts, developing different policies, conducting scientific and applied research, and making knowledge-based decisions.





Official Statistics Act, subsection 1.2

The Guardian: 19 Jan 2017

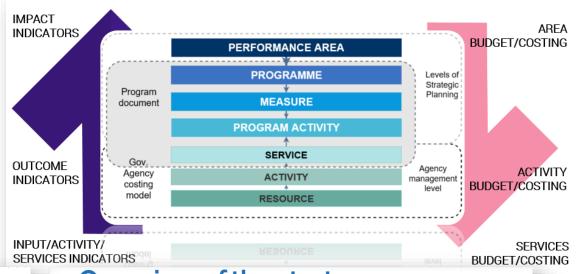
**STATISTICS** 

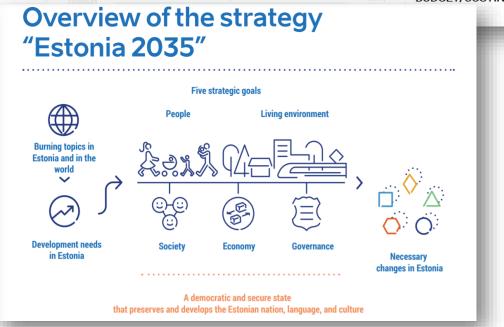
### Estonia's strategic planning

20 development or strategic plans, including 3 horizontal strategic guides:

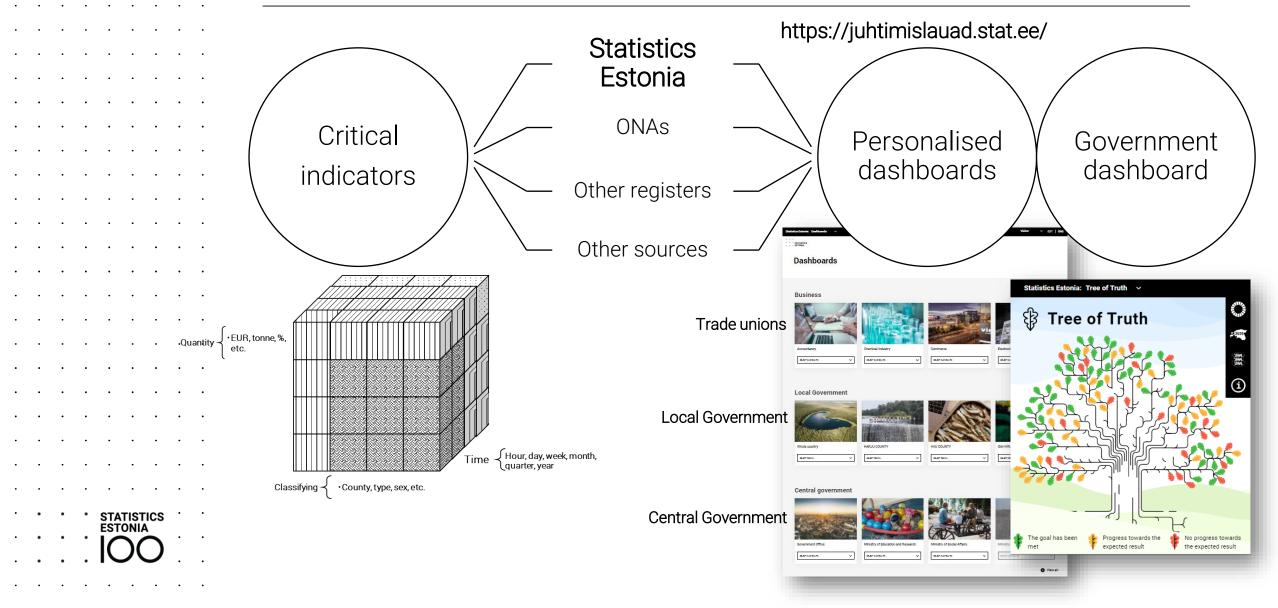
- Sustainable Development
- Estonia 2035
- Government Action Plan (for 4 years)





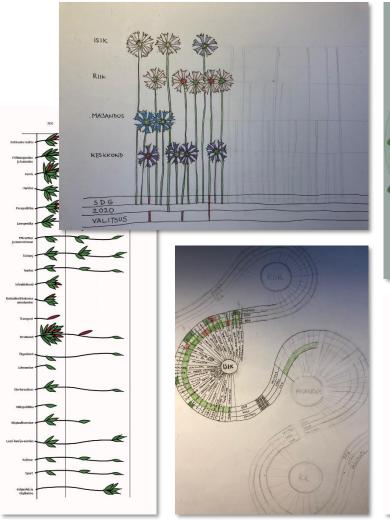


## Same information in a personalised format



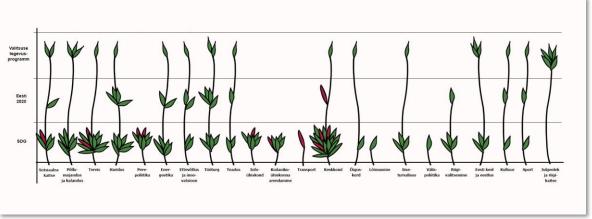
#### 5

### **Sketches of visualisation**









#### OPTIMIST / CREATIVE

#### https://tamm.stat.ee/

### The Tree of Truth

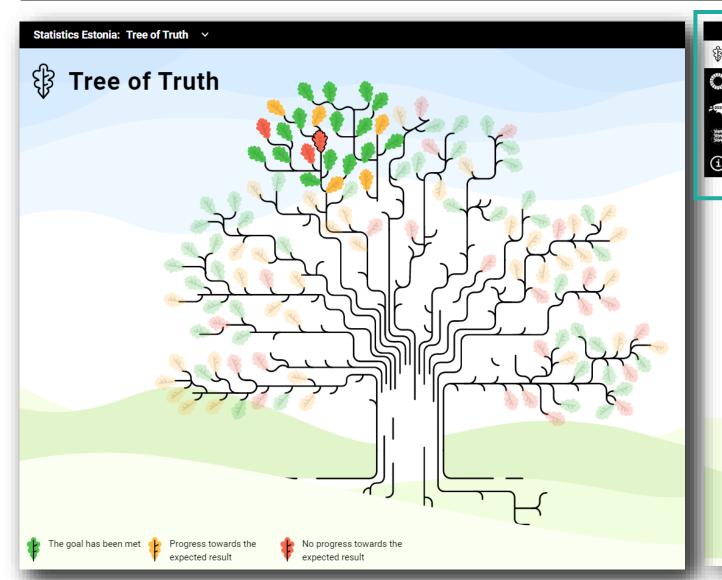
Layers: strategic plans

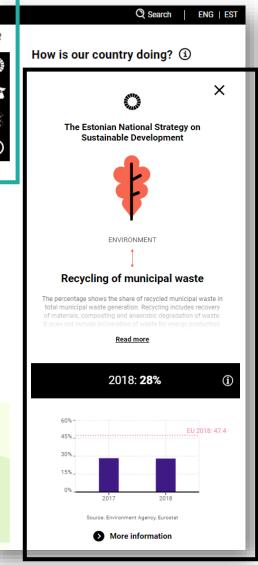
Branches: performance areas

Leaves:

135 indicators incl. short explanation, current and target state with source of information

STATISTICS ESTONIA

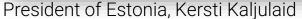




## Launch: 17 Oct 2019, International Statistics Day

- Major event of the period; opening speech was made by President of the Republic of Estonia
- 19,600 webpage visits during the first month
- Chancellor of Justice presented Statistics Estonia with the national Clear Message Award 2020
- Regular use at schools and by the media








. . . . . . .

#### 8

# **Empowering**





# Thank you!

### Jaana Tael

Head of Government Affairs

Statistics Estonia

